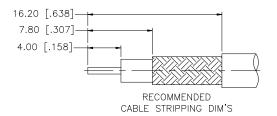
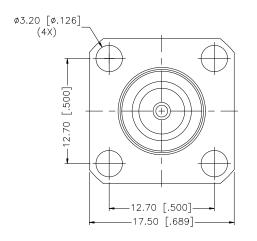
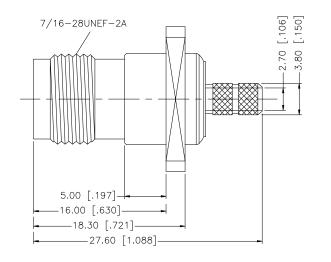
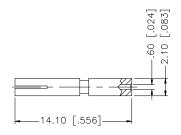
REV.	DATE	ECR NO.	DESCRIPTION
NC	09/29/04	_	INITIAL RELEASE
А	12/28/08	_	DESIGN CHANGE - ADD INSULATOR



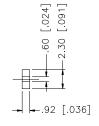


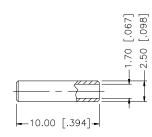


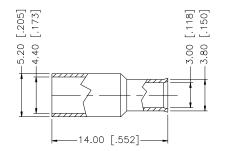




2. CRIMPED CONTACT PIN HEX CRIMP SIZE .068" [1.73]







					UNLE
8					INCH
7					
6	FERRULE	COPPER	NICKEL	1	
5	SLEEVE	BRASS	NICKEL	1	3
4	INSULATOR	PTFE	NATURAL	1	ر ا
3	CONTACT PIN	BER. COPPER	GOLD	1	
2	INSULATOR	DELRIN	NATURAL	1	
1	BODY	BRASS	NICKEL	1	.3 1.1
	DESCRIPTION	MATERIAL	FINISH	QTY	
1	I DESCRIPTION	WATERIAL	LIMOH	I WIT	l ,

UNLESS OTHERNES SPECIFIED DMENSIONS ARE IN MULIIMETERS, DIMENSIONS IN [] ARE IN INCHES AND FOR CUSTOMER REPERANCE ONLY.

UNLESS OTHERWISE SPECIFIED TOLERANCES FOR MULIIMETERS ARE:

0.5 — 8mm ± 0.20mm 8 — 3.0mm ± 0.40mm
30 — 120mm ± 0.50mm

UNLESS OTHERWISE SPECIFIED TOLERANCES FOR INCHES ARE:  $.020 - .315 = \pm 0.007"$   $.315 - 1.180 = \pm 0.015"$   $1.180 - 4.724 = \pm 0.020"$ 

DO NOT SCALE DRAWING

APPROVALS	DATE	
DRAWN GRS	12/28/08	<i> </i>
CHECKED		PART DESCRIPTION
ISSUED		
SHEET 1 OF 1		
	PART NO.	
C:/122/122	DWG. NO.	

## **Amphenol Connex**

TNC PANEL CRIMP JACK (RG-174/U, 188A/U, 316/U)

PART NO.		122246		
DWG.	NO.	122246.DWG		REV

## **Mouser Electronics**

**Authorized Distributor** 

Click to View Pricing, Inventory, Delivery & Lifecycle Information:

 $\frac{\text{Amphenol}}{\frac{122246}{}}$